
# Unveiling the Secrets of Visual Wheel Mapping: A Revolutionary Guide to Enhanced Learning and Cognitive Development



#### Sister Sarah's Pick-3 Visual Wheel Mapping 10 Charts

**System** by Adolph Barr

↑ ↑ ↑ ↑ 4 out of 5

Language : English

File size : 389 KB

Text-to-Speech : Enabled

Enhanced typesetting : Enabled

Print length : 23 pages

Lending : Enabled

Screen Reader : Supported



### **Empowering Exceptional Learning through Sister Sarah Pick's Innovative Approach**

In the realm of education and cognitive development, the Visual Wheel Mapping system devised by Sister Sarah Pick stands as a beacon of innovation. This groundbreaking approach empowers learners of all ages and abilities to unlock their full potential, transforming the way they process, retain, and apply information.

At the heart of Visual Wheel Mapping lies a series of 10 interconnected charts, each meticulously designed to cater to specific learning objectives. These charts serve as visual representations of complex concepts, enabling learners to grasp ideas with unparalleled clarity and efficiency.

#### The 10 Charts of Visual Wheel Mapping: A Journey of Understanding

- Chart 1: The Foundation Provides a comprehensive overview of the Visual Wheel Mapping system, laying the groundwork for effective learning and cognitive development.
- Chart 2: The Sensory Wheel Explores the intricacies of sensory perception, helping learners understand how their senses interact with the world around them.
- Chart 3: The Emotional Wheel Delves into the complexities of human emotions, providing a framework for understanding and managing emotional experiences.
- Chart 4: The Cognitive Wheel Illuminates the various cognitive processes involved in learning, equipping learners with strategies to enhance their thinking skills.
- Chart 5: The Learning Styles Wheel Identifies different learning styles and provides tailored guidance on how to cater to individual learning preferences.
- Chart 6: The Memory Wheel Unlocks the secrets of effective memory retention, empowering learners with techniques to improve their recall and retrieval abilities.
- Chart 7: The Problem-Solving Wheel Provides a step-by-step approach to problem-solving, fostering critical thinking and logical reasoning skills.
- Chart 8: The Decision-Making Wheel Guides learners through the decision-making process, equipping them with the tools to make informed choices.

- Chart 9: The Communication Wheel Explores different communication styles and provides strategies for effective verbal and nonverbal communication.
- Chart 10: The Creative Thinking Wheel Fosters imagination and innovation, providing techniques to enhance creative problem-solving and idea generation.

### **Benefits of Visual Wheel Mapping: A Transformative Learning Experience**

The implementation of Visual Wheel Mapping in educational and developmental settings yields a multitude of benefits for learners, including:

- Enhanced Understanding: Visual representations make complex concepts more accessible, fostering deeper comprehension and retention.
- Improved Memory: The visual nature of the charts aids in memory consolidation, allowing learners to recall information more easily.
- Accelerated Cognitive Development: The system challenges and nurtures cognitive skills, promoting critical thinking, problem-solving, and decision-making abilities.
- Personalized Learning: The charts cater to different learning styles, ensuring that every learner's needs are met.
- Increased Engagement: The interactive nature of the charts captivates learners, making learning an enjoyable and engaging experience.

**Beyond the Classroom: Applications in Diverse Settings** 

The versatility of Visual Wheel Mapping extends beyond traditional educational environments. Its principles and techniques have proven invaluable in a wide range of settings, including:


- Corporate Training: Enhancing employee development and performance through improved knowledge retention and problemsolving skills.
- Personal Growth: Empowering individuals to develop their cognitive abilities and achieve personal goals.
- Healthcare: Facilitating patient education and improving communication between healthcare professionals and patients.
- Social Work: Providing frameworks for understanding and addressing complex social issues.
- Community Development: Engaging community members in decision-making processes and promoting collective problem-solving.

#### : A Path to Enhanced Learning and Cognitive Development

Sister Sarah Pick's Visual Wheel Mapping 10 Charts System stands as a transformative tool for educators, learners, and individuals seeking to enhance their cognitive abilities. Through its innovative approach and comprehensive guidance, this system empowers learners to unlock their full potential, fostering a lifelong love of learning and paving the way for exceptional cognitive development.

Embrace the power of Visual Wheel Mapping today and embark on a journey of enhanced understanding, improved memory, and accelerated cognitive growth. Experience the transformative impact this groundbreaking

system has to offer and witness the remarkable transformation it brings to your learning and development endeavors.




### Sister Sarah's Pick-3 Visual Wheel Mapping 10 Charts

**System** by Adolph Barr



Language : English
File size : 389 KB
Text-to-Speech : Enabled
Enhanced typesetting : Enabled
Print length : 23 pages
Lending : Enabled
Screen Reader : Supported





### Unlock National Biology Success: The Ultimate Guide to Ace Your Exams

Mastering the Fundamentals: A Comprehensive Overview of Key Concepts The National Biology Success Guide provides a thorough exploration of the fundamental principles of...



## AC/DC: The Early Years with Bon Scott – A Thunderstruck Journey into the Electrifying Foundation of an Iconic Rock Band

In the annals of rock and roll history, few bands have left an indelible mark on the hearts and souls of music lovers quite like AC/DC. Their electrifying anthems, thunderous...