
The Indispensable Guide to Instrument Repair for Music Teachers: Empowers Educators to Maintain and Extend the Life of School Instruments

Music education is an essential part of a well-rounded education. It provides students with opportunities to develop their creativity, problemsolving skills, and teamwork. However, keeping school instruments in top playing condition can be a challenge. With limited budgets and resources, music teachers often have to rely on their own ingenuity to keep instruments playable.



Instrument Repair for the Music Teacher by Jason Tanz

★★★★ 4.2 out of 5
Language : English
File size : 5022 KB
Text-to-Speech : Enabled
Word Wise : Enabled
Print length : 160 pages
Screen Reader : Supported
Paperback : 32 pages
Item Weight : 4.8 ounces

Dimensions : 8.5 x 0.08 x 11 inches



Instrument Repair for the Music Teacher is the comprehensive guide to maintaining and repairing school instruments. This essential resource empowers music educators with the knowledge and skills to keep their

instruments in top playing condition, saving valuable time and financial resources.

What's Inside?

Instrument Repair for the Music Teacher covers everything from basic maintenance to major repairs. The book is divided into three parts:

1. Part 1: Basic Maintenance

This section covers the essential tasks that every music teacher should be able to perform, such as cleaning and oiling instruments, replacing strings, and adjusting mouthpieces.

2. Part 2: Intermediate Repairs

This section covers more complex repairs, such as fixing minor dents and scratches, replacing pads, and adjusting valves.

3. Part 3: Major Repairs

This section covers major repairs, such as rebuilding instruments and repairing cracked bells. These repairs should be performed by a qualified instrument repair technician.

Benefits of Instrument Repair for the Music Teacher

There are many benefits to learning how to repair instruments. These benefits include:

Save time and money. By learning how to perform basic repairs,
 music teachers can save valuable time and money. Instead of sending

instruments out for repair, teachers can often fix them themselves.

- Keep instruments in top playing condition. Properly maintained instruments sound better and last longer. By learning how to repair instruments, music teachers can help their students to achieve their full potential.
- Empower students. When students see their teachers repairing instruments, they learn that it is possible to fix things themselves. This can help students to develop a sense of confidence and independence.

Instrument Repair for the Music Teacher is the essential guide for music educators who want to keep their instruments in top playing condition. This comprehensive resource provides music teachers with the knowledge and skills they need to perform basic repairs, intermediate repairs, and major repairs. By learning how to repair instruments, music teachers save time, save money, and empower their students.


Free Download your copy of *Instrument Repair for the Music Teacher* today!



Instrument Repair for the Music Teacher by Jason Tanz


★★★★ 4.2 out of 5
Language : English
File size : 5022 KB
Text-to-Speech : Enabled
Word Wise : Enabled
Print length : 160 pages
Screen Reader : Supported
Paperback : 32 pages
Item Weight : 4.8 ounces

Dimensions : 8.5 x 0.08 x 11 inches



Unlock National Biology Success: The Ultimate Guide to Ace Your Exams

Mastering the Fundamentals: A Comprehensive Overview of Key Concepts The National Biology Success Guide provides a thorough exploration of the fundamental principles of...



AC/DC: The Early Years with Bon Scott – A Thunderstruck Journey into the Electrifying Foundation of an Iconic Rock Band

In the annals of rock and roll history, few bands have left an indelible mark on the hearts and souls of music lovers quite like AC/DC. Their electrifying anthems, thunderous...